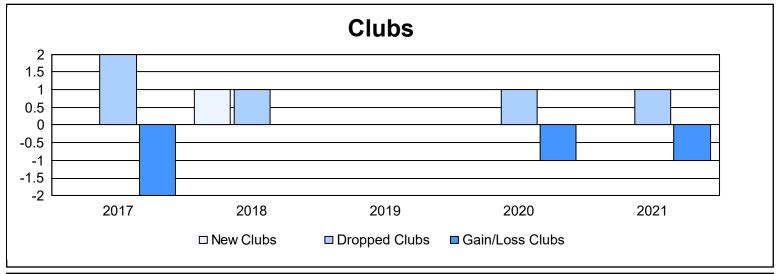
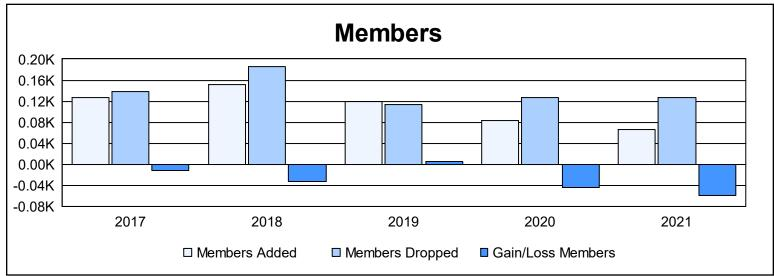
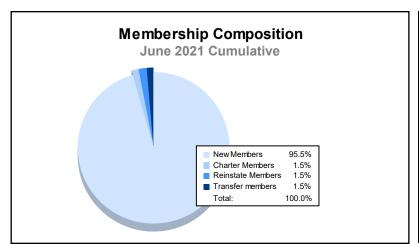
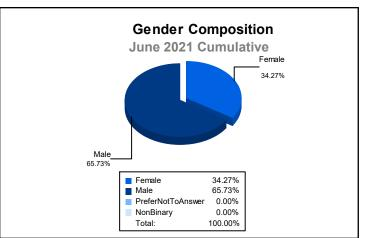
District 12 I As of June 2021 Cumulative

Year	New Clubs	Dropped Clubs	Gain/ Loss Clubs	New Members	Charter Members	Reinstate Members	Transfer Members	Total Member Added	Total Members Dropped	Gain/ Loss Members
2016-2017	0	2	-2	110	1	8	8	127	139	-12
2017-2018	1	1	0	114	28	7	3	152	185	-33
2018-2019	0	0	0	104	0	10	5	119	114	5
2019-2020	0	1	-1	66	1	8	8	83	127	-44
2020-2021	0	1	-1	63	1	1	1	66	126	-60
Average	0	1	-1	91	6	7	5	109	138	-29









MBR0065 Page 2 of 2 5/10/2022 2:53:39AM